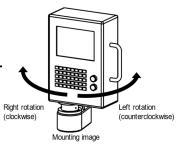
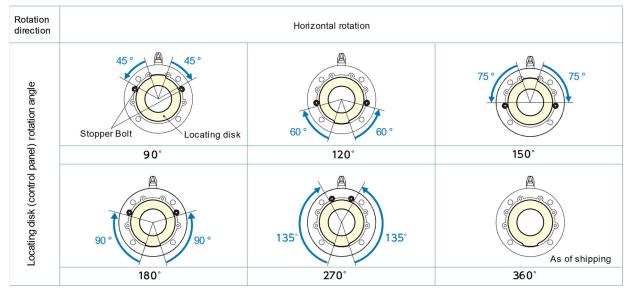
## **DKSF** Rotation Angle Setting Table

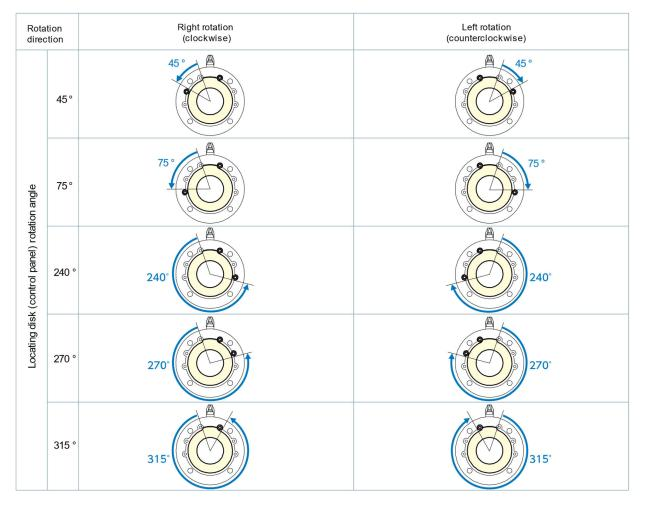
Because stopper bolts are not mounted on DKSF as of shipping, it rotates 360°. Mount the included stopper bolts to restrict the control panel rotation angle. Use two stopper bolts to set the rotation angle.

When restricting the rotation angle to 315°, use only one stopper bolt.



## Relationship of control panel rotation angle restriction pattern and stopper bolt/locating disk





- The figure shows DKSF as seen from the bottom. The figure in the table shows the reference positions of the stopper bolts and locating disk.
- The rotation direction when seen from above is the reference.