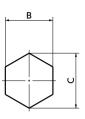
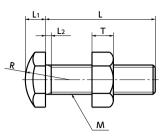
SSB-B / SSBS-B Stopper Bolts - Head Sphere Type

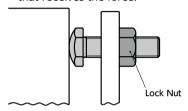








• Usage example Use the lock nut on an opposite side of the side that receives the force.





- Hexagon head is round.
- Round part has already been quenched. It is highly abrasion-resistant.
- All products are provided with lock nut.
- Material/Finish



		1 110110
	SSB-B Made of Steel	SSBS-B Made of Stainless Steel
Thread Part	Equivalent to S45C Sphere Part Quenching (Hardness: 45 HRC or Above) Ferrosoferric Oxide Film (Black)	SUS410 Nitriding Treatment (Hardness: 40 HRC or Higher)
Lock Nut	SS400 Trivalent Chromate Treatment	SUS304

Dimensions

Unit:mm

Part Number Steel	Part Number Stainless steel	M (Coarse)			_	R	L ₁	В	С	Mass (g)	
		Nominal of Thread 1	Pitch	L ₂	'	K	LI	Ь		1VIG33 (B)	
SSB-M3-B		M3	0.5	1.5	2.4	6	2	5.5	6.4	1 - 2	
SSB-M4-B		M4	0.7	2.1	3.2	8	2.8	7	8.1	2.3 - 5.2	
SSB-M5-B		M5	0.8	2.4	4	8	3.5	8	9.2	3.7 - 9.7	
SSB-M6-B	SSBS-M6-B	M6	1	3	5	10	4	10	11.5	7.2 - 15	
SSB-M8-B	SSBS-M8-B	M8	1.25	3.7	6.5	12	5.5	13	15	15 - 40	
SSB-M10-B		M10	1.5	4.5	8	16	7	17	19.6	38 - 63	
SSB-M12-B		M12	1.75	5.2	10	20	8	19	21.9	54 - 99	
SSB-M16-B		M16	2	6	13	25	10	24	27.7	108 - 155	

SSB-B Made of Steel SSBS-B Made of Stainless Steel

Part Number	L(mm) 🔁										
i art ivanibei	10	15	20	25	30	35	40	50	60	70	80
SSB-M3-B	•	•	•	•	•						
SSB-M4-B	•	•	•	•	•	•	•				
SSB-M5-B	•	•	•	•	•	•	•	•			
SSB-M6-B		•	•	•	•	•	•	•			
SSB-M8-B		•	•	•	•	•	•	•	•	•	•
SSB-M10-B					•	•	•	•	•	•	•
SSB-M12-B					•	•	•	•	•	•	•
SSB-M16-B								•	•	•	•
SSBS-M6-B					•		•	•			
SSBS-M8-B					•		•	•			

Related Products

The stop pin with excellent abrasion resistance $\boxed{\textbf{SPM}}$ is available for the stopper bolt recipient.



• Part number specification

Head Sphere Type

Please feel free to contact us

Not Available

Screw Length Adjustment Available / Add'l charge

Vibration Resistant Available / Add'l charge

